



Pre-Order / myMealOrder

The PaySchools prerorder system, powered by myMealOrder makes preordering meals quick, easy, and secure. With our preorder system, you can plan and pay for your students' meals several days in advance. Please note, if your district doesn't offer preorder, this feature may not be available in your PaySchools Central Menu.

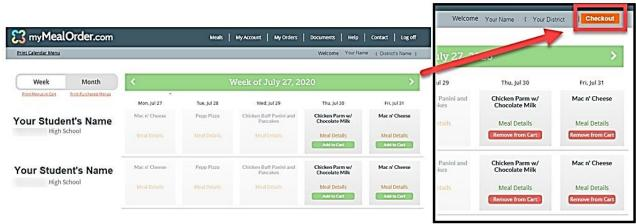
Getting to myMealOrder

- 1. To access your preorder account, first log into your PaySchools Central account by going to www.payschoolscentral.com. If you have not yet registered, click REGISTER to set up your account.
- 2. Open the Menu on the right-hand side of the screen by clicking the hamburger icon, click "PreOrder Meals," and you will be directed to myMealOrder's website. You will not need to register nor sign in to myMealOrder as all of your account and students' information will have already been transferred.

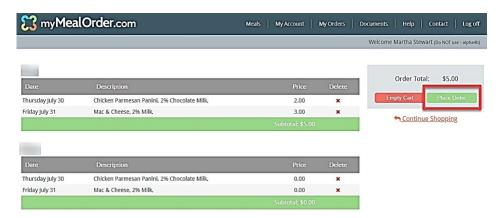


3. Choose meals/items for each student for the days you wish to pre-order for. Once your items have been added to your cart, click Checkout as pictured below.

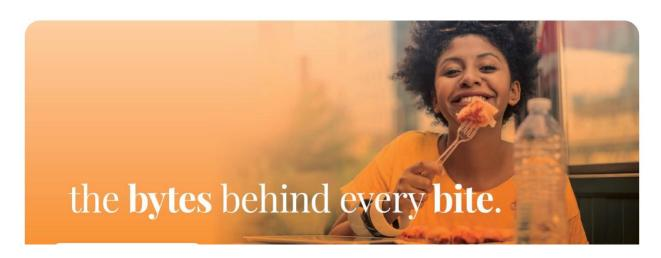


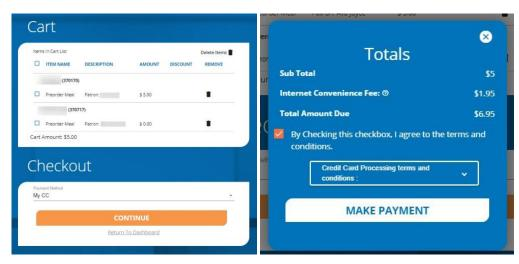


4. Review your total and click Place Order. You will then be re-directed to PaySchools Central to process your payment.



5. Select your payment method, click . Review your totals and check the terms and conditions box to agree and then click MAKE PAYMENT to process your preorder selections and payment.





6. Make sure not refresh your screen while the payment processes. Once you have processed your payment in PaySchools Central 2.0 account, you will receive an email receipt as well as a message with order details in your PaySchools Central Account.

